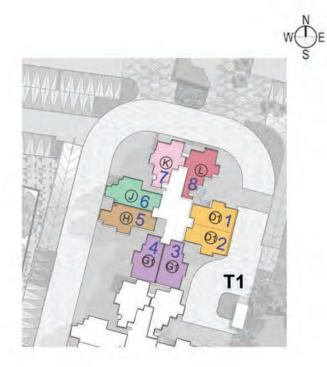
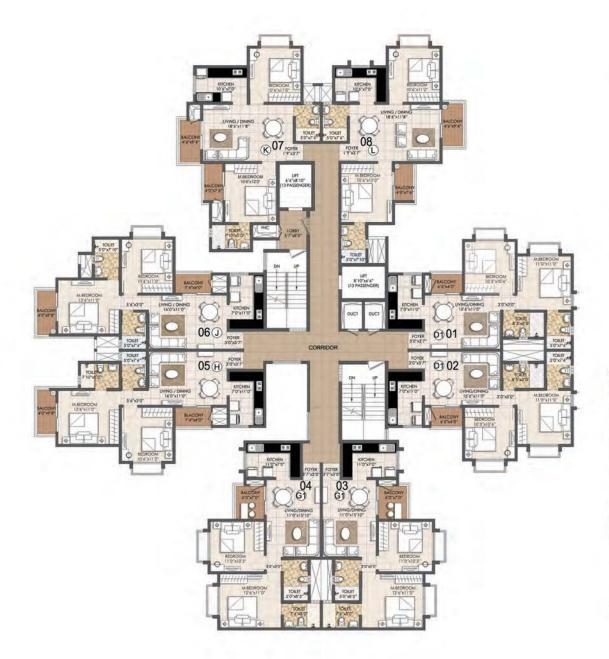
#### Typical Floor Plan 1st to 14th Floor Tower - 01

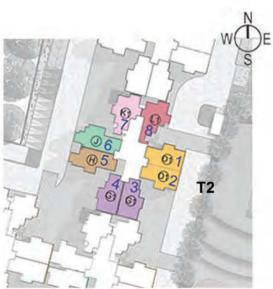
UNIT NO	UNIT TYPE	AREA (sft)
01	D1	867
02	D1	867
03	G1	924
04	G1	924
05	Н	978
06	J	979
07	K	988
08	L	985





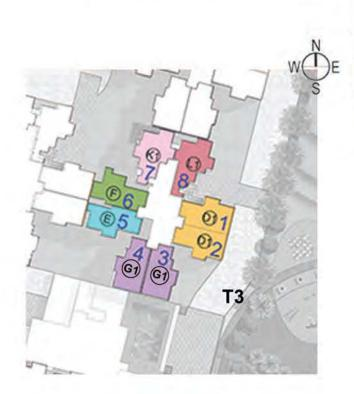
#### Typical Floor Plan 1st to 14th Floor Tower - 02

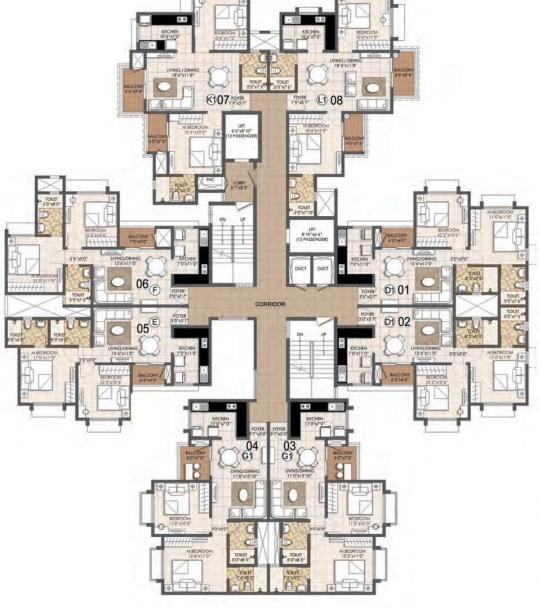
UNIT NO	UNIT TYPE	AREA (sft)
01	D1	867
02	D1	867
03	G1	924
04	G1	924
05	Н	978
06	J	979
07	K1	988
08	L1	985



1st to 4th Floor Tower - 03

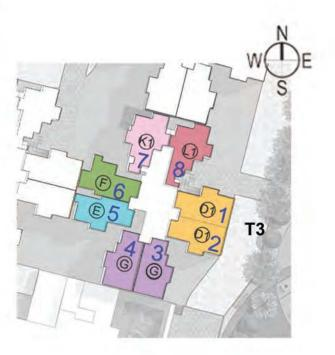
UNIT NO	UNIT TYPE	AREA (sft)
01	D1	867
02	D1	867
03	G1	924
04	G1	924
05	Е	875
06	F	890
07	K1	988
08	L1	985





Typical Floor Plan 5th to 14th Floor Tower - 03

UNIT NO	UNIT TYPE	AREA (sft)
01	D1	867
02	D1	867
03	G	924
04	G	924
05	E	875
06	F	890
07	K1	988
08	L1	985

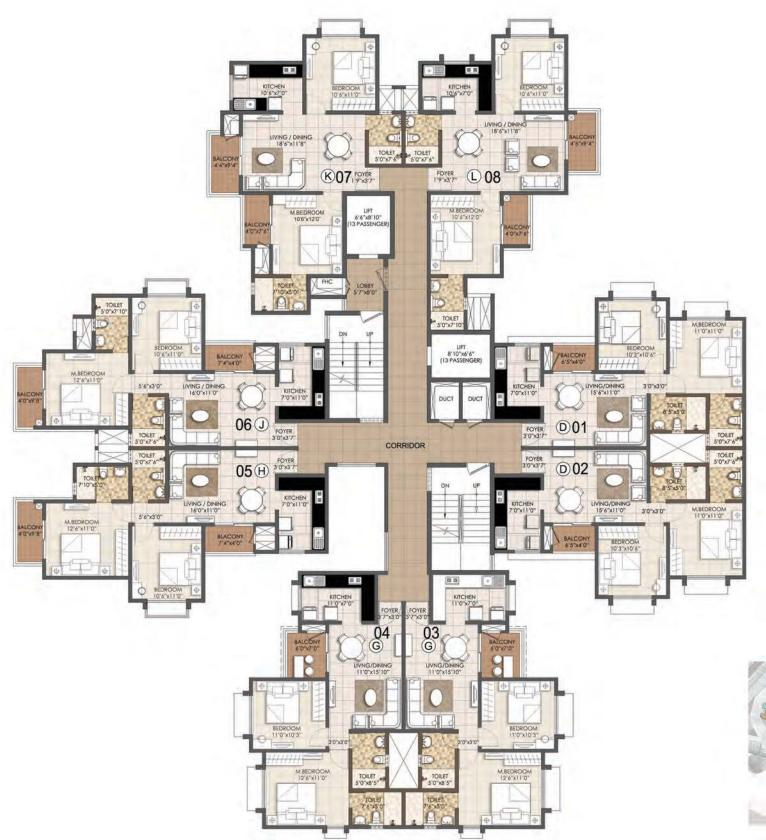






Typical Floor Plan 1st to 14th Floor Tower - 04,09,10 & 11


UNIT NO	UNIT TYPE	AREA (sft)
01	D	867
02	D	867
03	G	924
04	G	924
05	E	875
06	F	890
07	K	988
08	4 14L/5 -9	985



Typical Floor Plan Tower - 05,07 1st to 14th Floor Tower - 12 2nd to 14th Floor

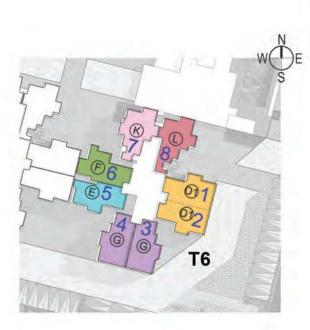
UNIT NO	UNIT TYPE	AREA (sft)
01	D	867
02	D	867
03	G	924
04	G	924
05	Н	978
06	J	979
07	K	988
08	L L	985

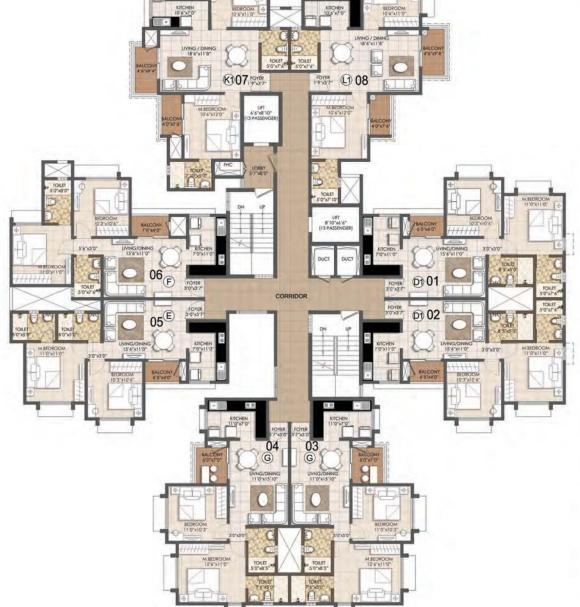




#### Typical Floor Plan 5th to 14th Floor Tower - 06

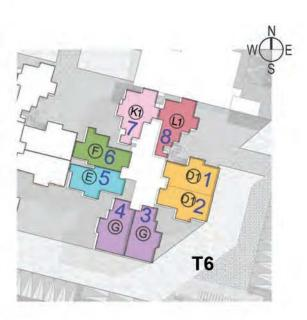
UNIT NO	UNIT TYPE	AREA (sft)
01	D1	867
02	D1	867
03	G	924
04	G	924
05	E	875
06	F	890
07	K	988
08	L	985



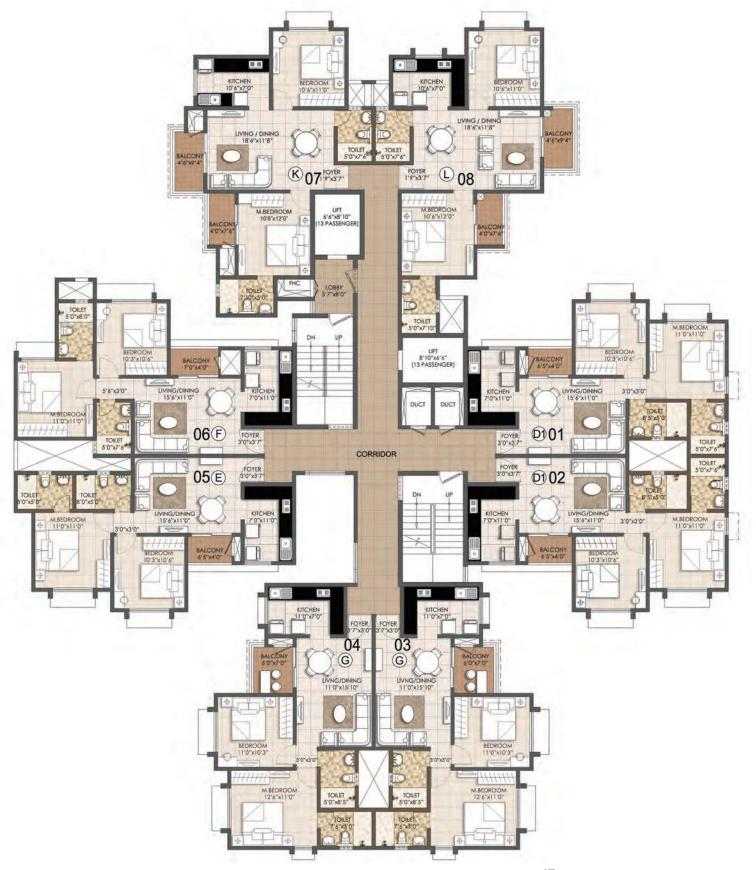


#### 1st to 4th Floor Tower - 06

UNIT NO	UNIT TYPE	AREA (sft)
01	D1	867
02	D1	867
03	G	924
04	G	924
05	E	875
06	F	890
07	K1	988
08	L1	985

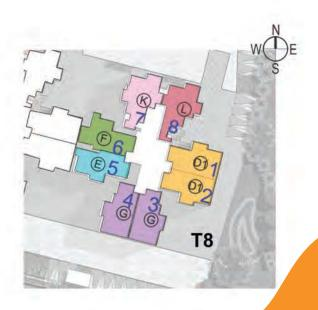


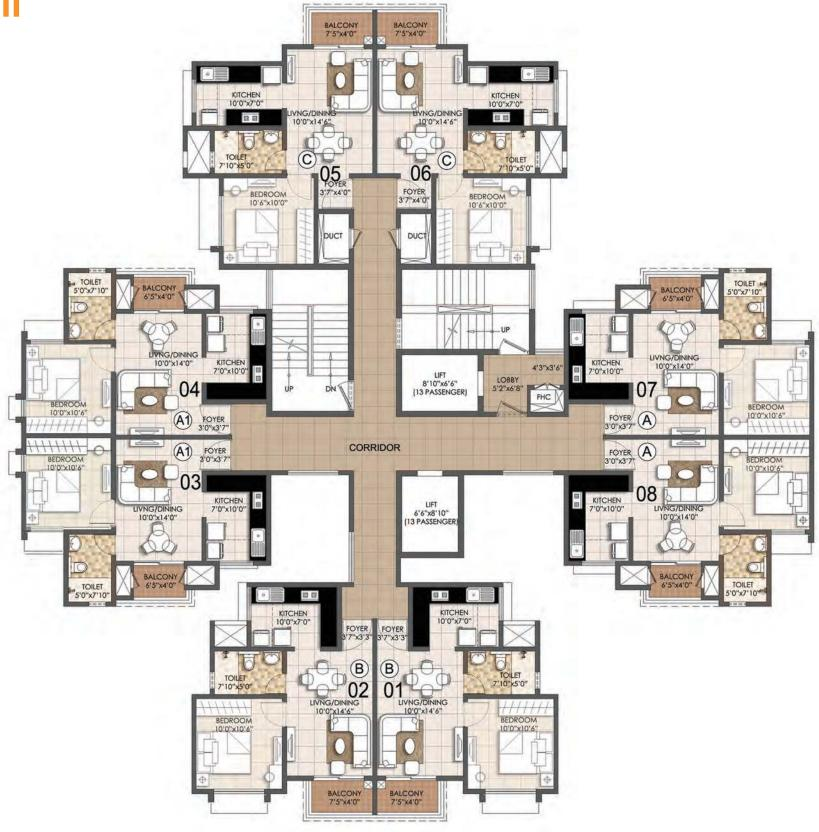




Typical Floor Plan 1st to 14th Floor Tower - 08

UNIT NO	UNIT TYPE	AREA (sft)
01	D1	867
02	D1	867
03	G	924
04	G	924
05	E	875
06	F	890
07	K	988
08	L. L.	985





Typical Floor Plan 1st to 14th Floor Tower - 13

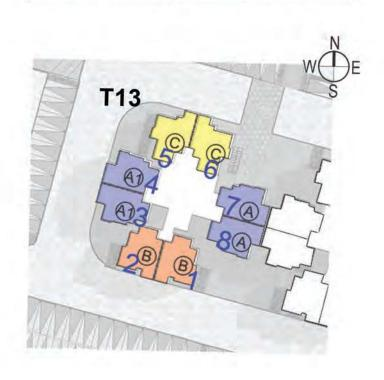
UNIT NO	UNIT TYPE	AREA (sft)
01	В	584
02	В	584
03	A1	572
04	A1	572
05	С	589
06	C	589
07	Α	572
08	Α	572

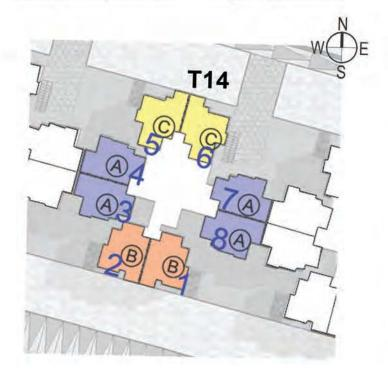
Typical Floor Plan 1st to 14th Floor Tower - 14

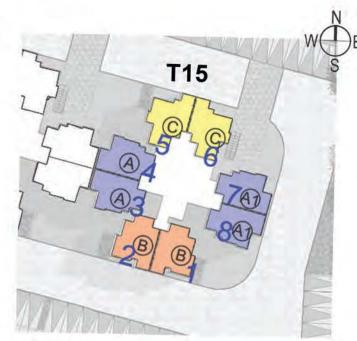
UNIT NO	UNIT TYPE	AREA (sft)
01	В	584
02	В	584
03	Α	572
04	Α	572
05	С	589
06	С	589
07	Α	572
08	Α	572

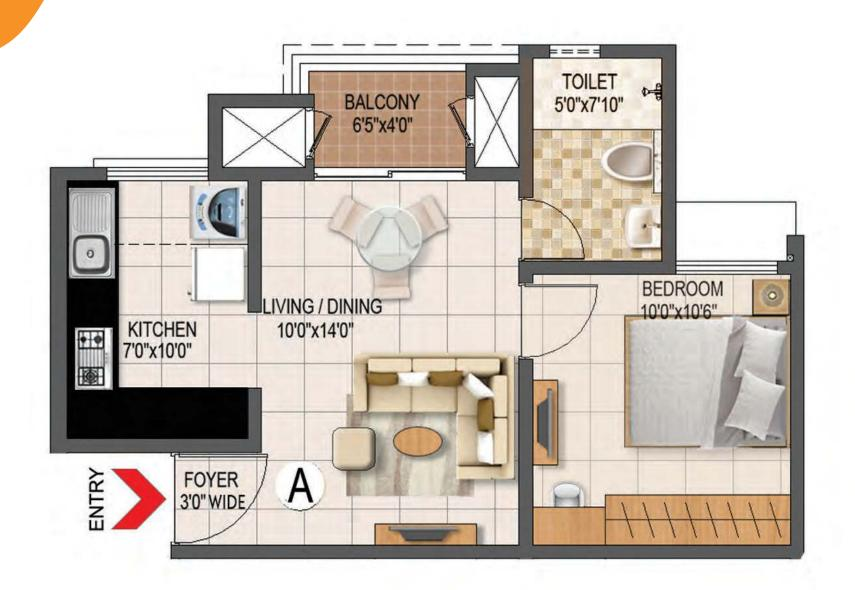
Typical Floor Plan 1st to 14th Floor Tower - 15

UNIT NO	UNIT TYPE	AREA (sft)
01	В	584
02	В	584
03	Α	572
04	Α	572
05	С	589
06	С	589
07	A1	572
08	A1	572









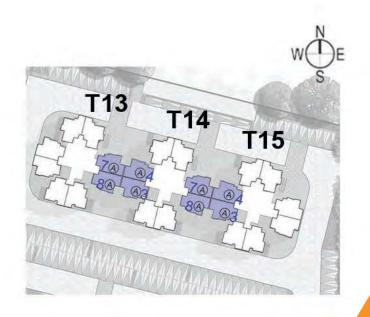
# Unit Type - A

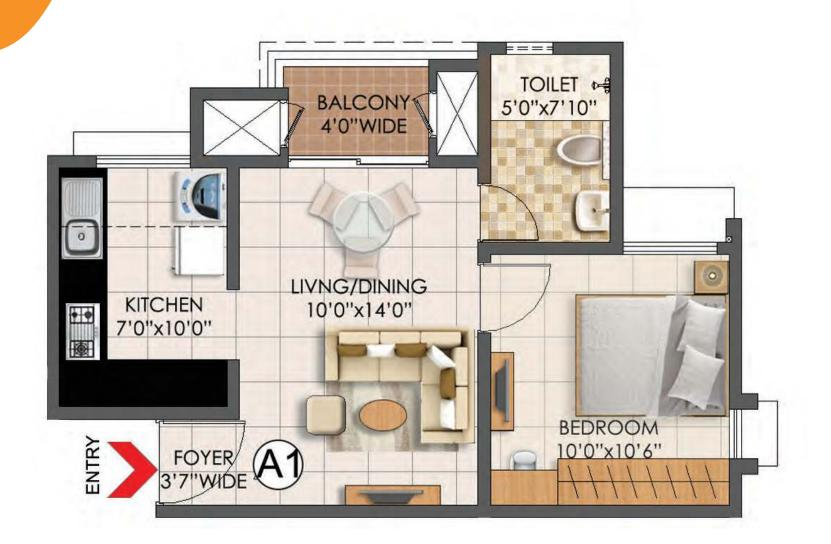
Carprt Area - 384 (sft)

Unit Area 1BR - 572 (sft)

1st - 14th Floor

Tower - 13, 14 & 15





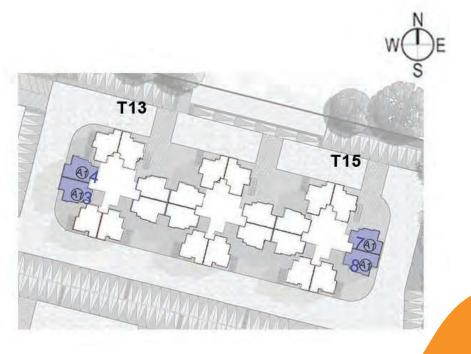
# Unit Type - A1

Carprt Area - 384 (sft)

Unit Area 1BR - 572 (sft)

1st - 14th Floor

Tower - 13 & 15





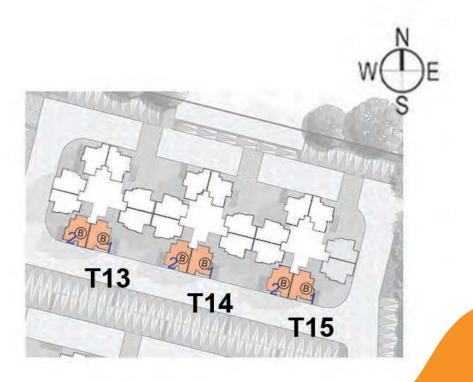
## Unit Type - B

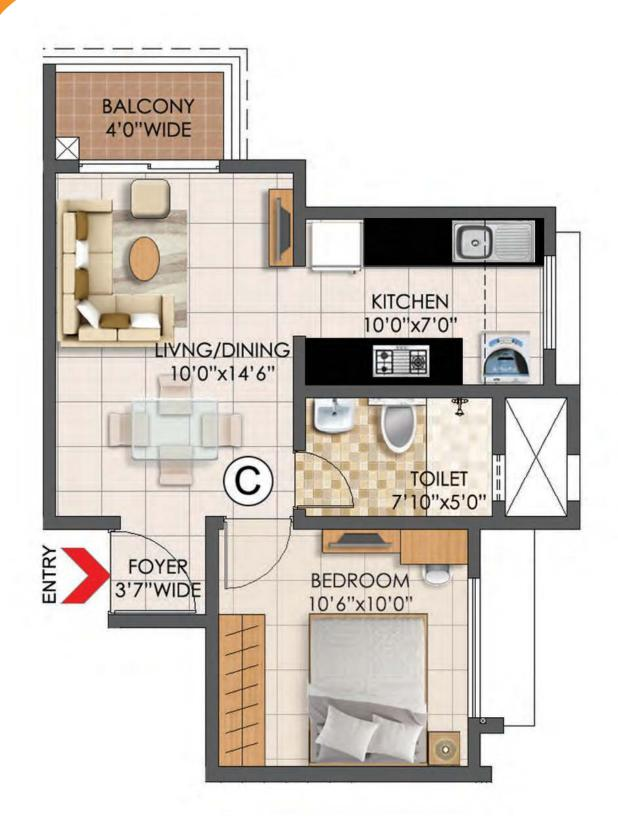
Carprt Area - 390 (sft)

Unit Area 1BR - 584 (sft)

1st - 14th Floor

Tower - 13, 14 & 15





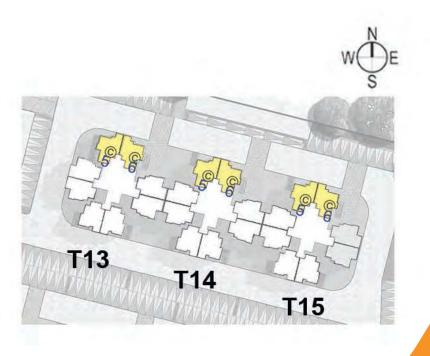
## Unit Type - C

Carprt Area - 393 (sft)

Unit Area 1BR - 589 (sft)

1st - 14th Floor

Tower - 13, 14 & 15





# Unit Type - D

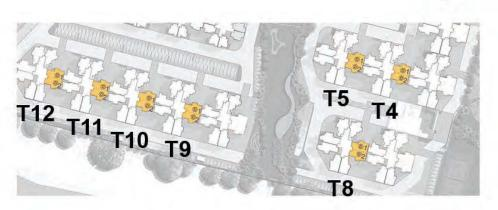
Carprt Area - 605 (sft)

Unit Area 2BR - 867 (sft)

1st - 14th Floor

Tower - 4, 5, 7, 9, 10, 11 & 12







## Unit Type - D1

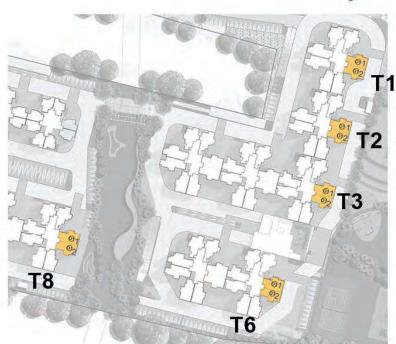
Carprt Area - 605 (sft)


Unit Area 2BR - 867 (sft)

1st - 14th Floor

Tower - 1, 2, 3, 6 & 8









## Unit Type - E

Carprt Area - 605 (sft)

Unit Area 2BR - 875 (sft)

1st - 14th Floor

Tower - 3, 4, 6, 8, 9, 10 & 11



T4 T3

T11

T10

T9

T8



## Unit Type - F

Carprt Area - 611 (sft)

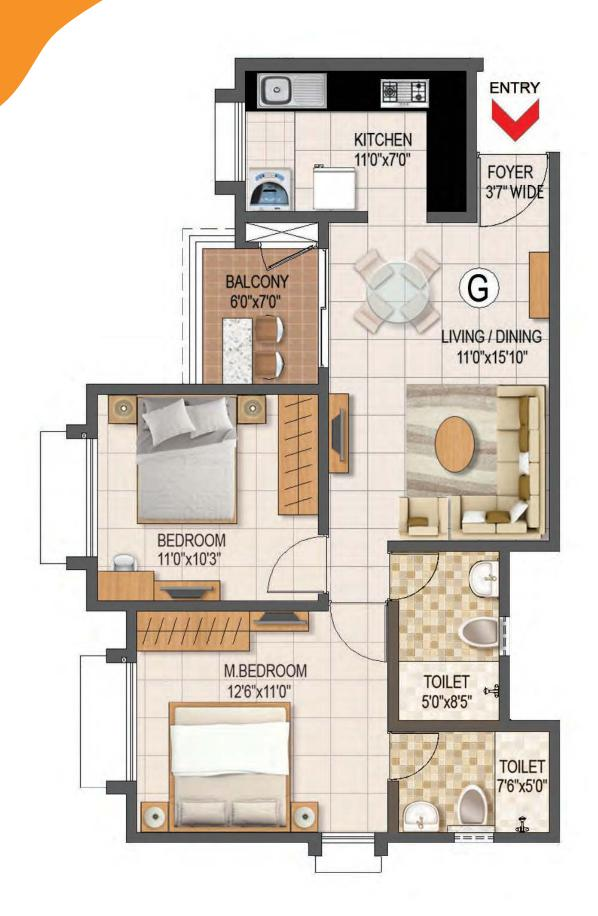
Unit Area 2BR - 890 (sft)

1st - 14th Floor

Tower - 3, 4, 6, 8, 9, 10 & 11







## Unit Type - G

Carprt Area - 631 (sft)

Unit Area 2BR - 924 (sft)

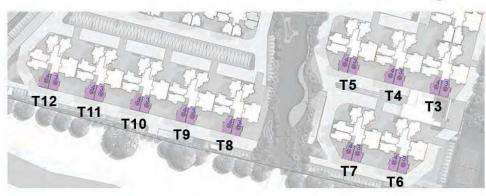
Tower - 4,5,6,7,8,9,10,11 & 12

1st - 14th Floor

Tower - 3

5th-14th Floor









## Unit Type - G1

Carprt Area - 631 (sft)

Unit Area 2BR - 924 (sft)

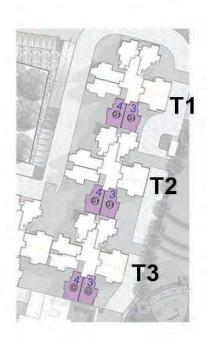
Tower - 1 & 2

1st - 14th Floor

Tower - 3

1st - 4th Floor







## Unit Type - H

Carprt Area - 641 (sft)

Unit Area 2BR - 978 (sft)

Tower - 1, 2, 5, 7


1st - 14th Floor

Tower - 12

2nd - 14th Floor



**T2** 





## Unit Type - J

Carprt Area - 641 (sft)

Unit Area 2BR - 979 (sft)

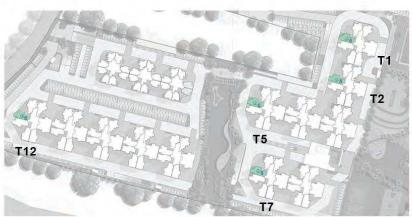
1st - 14th Floor

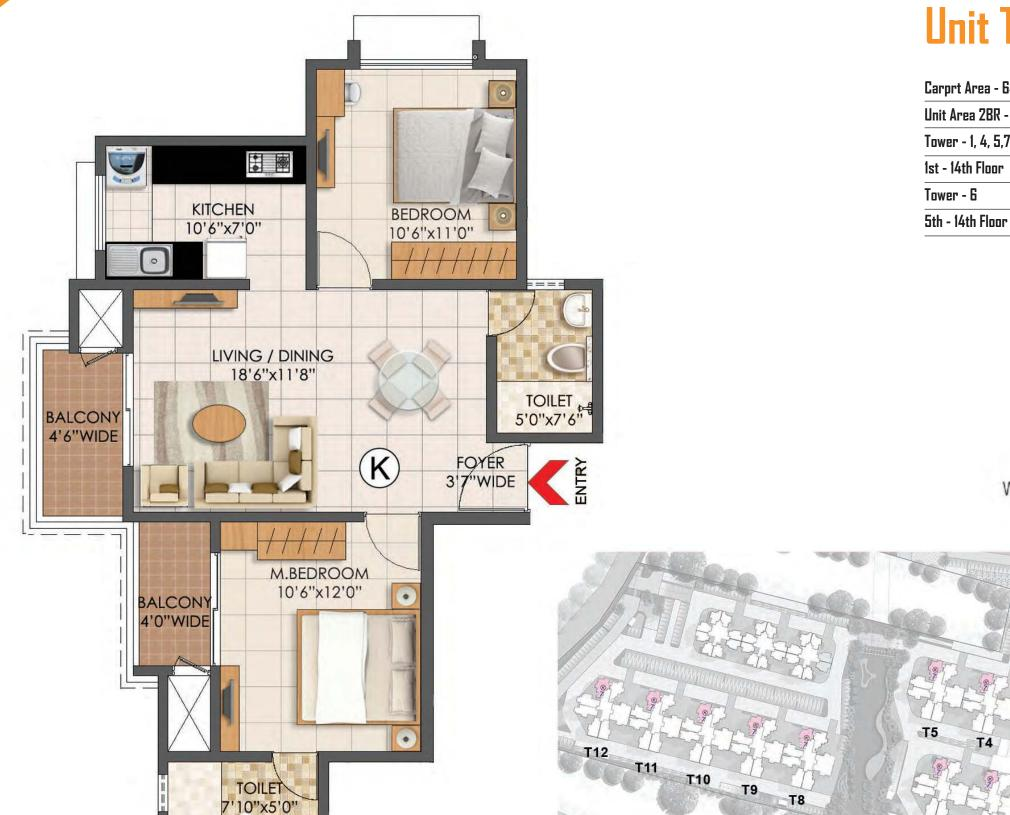
Tower - 1, 2, 5 & 7

Tower - 12

2nd-14th Floor







#### Unit Type - K

Carprt Area - 641 (sft)

Unit Area 2BR - 988 (sft)

Tower - 1, 4, 5,7, 8, 9, 10, 11 & 12

T7







## **Unit Type - K1**

Carprt Area - 641 (sft)

Unit Area 2BR - 988 (sft)

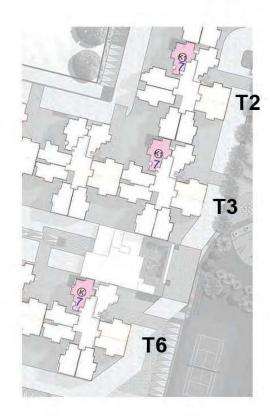
1st - 14th Floor

Tower - 2 & 3

Tower - 6

1st - 4th Floor







## Unit Type - L

Carprt Area - 642 (sft)

Unit Area 2BR - 985 (sft)

1st -14th Floor

Tower-1,4,5,7,8,9,10,11 & 12

Tower - 6

5th - 14th Floor





Carprt Area - 642 (sft)
Unit Area 2BR - 985 (sft)
1st - 14th Floor
Tower- 2 & 3
Tower - 6
1st - 4th Floor

