

HOMES NEXT TO A REDEVELOPED LAKE!

Premium Homes in East Bangalore



BrigadeLakeFront.com

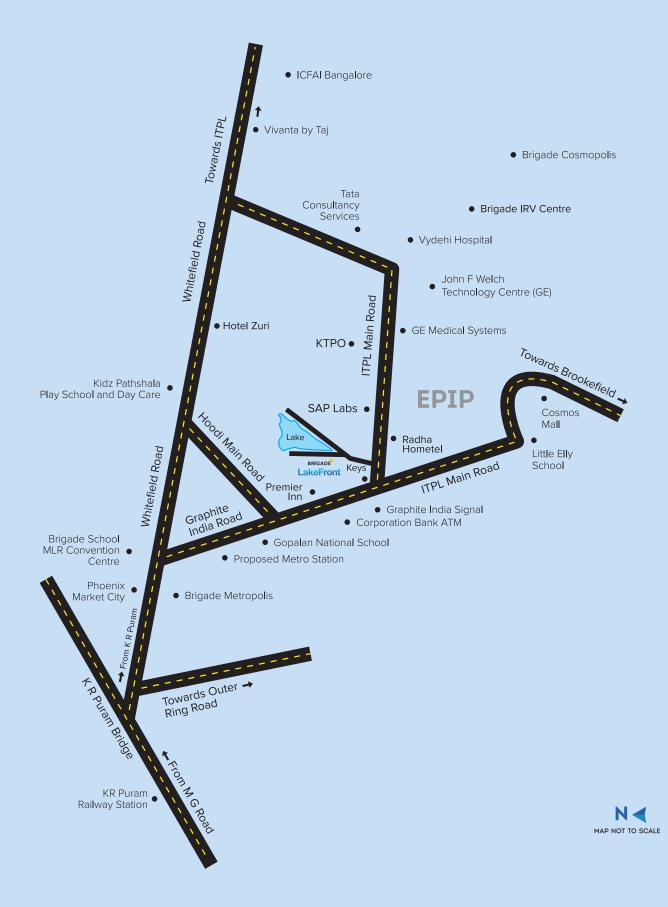
THE WALK OF LIFE


Walk into the new way of life at Brigade LakeFront. With a lake on one side and lush greenscapes all around, your world brims with peace and tranquility. Here, your will find everything you need, just a short walk away from your home. Rediscover the joy of walking at Brigade LakeFront.



LOCATION ADVANTAGE

Whitefield, one of the most sought-after localities in Bangalore boasts not only of lush greenery and good social infrastructure, but also malls, educational instuttions and hospitals. This locality also enjoys excellent connectivity to MG Road, Outer Ring Road and major parts of Bangalore and with the upcoming Metro Rail, commute is set to become all the more easier.





*Images used are only for representative purpose

AN ENVIABLE LIFESTYLE

Take your pick from a wide range of recreational amenties at the state-of-the-art clubhouse or enjoy an array of outdoor sporting facilities. Discover a lifestyle of health and happiness at Brigade LakeFront.

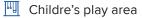


Senior citizen's court



Fitness court

Yoga deck




Clubhouse 4181 sq.m. (45,000 sq.ft.)



AMBER BLOCK TYPICAL FLOOR PLAN 2 Bedrooms + 2 Toilets Unit - Type 2

KEY PLAN



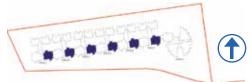


SUPER BUILT-UP AREA	CARPET AREA	TYPICAL UNIT NUMBERS
1,330 Sq.ft. / 123.56 Sq.m.	878 Sq.ft. / 81.60 Sq.m.	D02 - 1302, G08 - 1308 G10 - 1310, G16 - 1316 G18 - 1318, G24 - 1324



AMBER BLOCK TYPICAL FLOOR PLAN 3 Bedrooms + 3 Toilets Unit - Type 2

KEY PLAN





SUPER BUILT-UP AREA	CARPET AREA	TYPICAL UNIT NUMBERS
1,860 Sq.ft. / 172.79 Sq.m.	1,208 Sq.ft. / 112.20 Sq.m.	A 203-1103, B G05-1105 A 211-1111, D G13-1113 A 219-1119, F G21-1121



AMBER BLOCK TYPICAL FLOOR PLAN 3 Bedrooms + 3 Toilets + Maid's Room Unit - Type 8



SUPER BUILT-UP AREA	CARPET AREA	TYPICAL UNIT NUMBERS
2,350 Sq.ft. / 218.32 Sq.m.	1,532 Sq.ft. / 142.37 Sq.m.	G 25-1325

The information depicted herein viz., master plans, floor plans, furniture layout, fittings, illustrations, specifications, designs, dimensions, rendered views, colours, amenities and facilities etc., are subject to change without notifications as may be required by the relevant authorities or the developer's architect, and cannot form part of an offer or contract. Whilst every care is taken in providing this information, the Developer cannot be held liable for variations. All illustrations and pictures are artist's impression only. The information are subject to variations, additions, deletions, substitutions and modifications as may be recommended by the company's architect and/or the relevant approving authorities. The Developer is wholly exempt from any liability on account of any claim in this regard. (1 square metre = 10.764 square feet). E & OE.

RERA Acknowledgment Number: Ref LKFA-Ver1-MOD-JUL17-300



AMBER BLOCK TYPICAL FLOOR PLAN

3 Bedrooms + 3 Toilets + Maid's Room Unit - Type 9



SUPER BUILT-UP AREA	CARPET AREA	TYPICAL UNIT NUMBERS
2,330 Sq.ft. / 216.46 Sq.m.	1,546 Sq.ft. / 143.59 Sq.m.	J-239 to J-1739

The information depicted herein viz., master plans, floor plans, furniture layout, fittings, illustrations, specifications, designs, dimensions, rendered views, colours, amenities and facilities etc., are subject to change without notifications as may be required by the relevant authorities or the developer's architect, and cannot form part of an offer or contract. Whilst every care is taken in providing this information, the Developer cannot be held liable for variations. All illustrations and pictures are artist's impression only. The information are subject to variations, additions, deletions, substitutions and modifications as may be recommended by the company's architect and/or the relevant approving authorities. The Developer is wholly exempt from any liability on account of any claim in this regard. (1 square metre = 10.764 square feet). E & OE.

RERA Acknowledgment Number: Ref LKFA-Ver1-MOD-JUL17-300

W



AMBER BLOCK TYPICAL FLOOR PLAN 3 Bedrooms + 3 Toilets Duplex Unit -Ground Floor Type 1



SUPER BUILT-UP AREA	CARPET AREA	TYPICAL UNIT NUMBERS
2,170 Sq.ft. / 201.50 Sq.m.	1,403 Sq.ft. / 130.41 Sq.m.	G03D , G11D, G19D



AMBER BLOCK TYPICAL FLOOR PLAN 3 Bedrooms + 3 Toilets Duplex Unit -First Floor Type 1

KEY PLAN





SUPER BUILT-UP AREA	CARPET AREA	TYPICAL UNIT NUMBERS
2,170 Sq.ft. / 201.50 Sq.m.	1,403 Sq.ft. / 130.41 Sq.m.	G03D , G11D, G19D



AMBER BLOCK TYPICAL FLOOR PLAN 3 Bedrooms + 3 Toilets Duplex Unit -Ground Floor Type 2



SUPER BUILT-UP AREA	CARPET AREA	TYPICAL UNIT NUMBERS
2,170 Sq.ft. / 201.50 Sq.m.	1,403 Sq.ft. / 130.41 Sq.m.	G06D , G14D, G22D

The information depicted herein viz., master plans, floor plans, furniture layout, fittings, illustrations, specifications, designs, dimensions, rendered views, colours, amenities and facilities etc., are subject to change without notifications as may be required by the relevant authorities or the developer's architect, and cannot form part of an offer or contract. Whilst every care is taken in providing this information, the Developer cannot be held liable for variations. All illustrations and pictures are artist's impression only. The information are subject to variations, additions, deletions, substitutions and modifications as may be recommended by the company's architect and/or the relevant approving authorities. The Developer is wholly exempt from any liability on account of any claim in this regard. (1 square metre = 10.764 square feet). E & OE.

RERA Acknowledgment Number: Ref LKFA-Ver1-MOD-JUL17-300



AMBER BLOCK TYPICAL FLOOR PLAN 3 Bedrooms + 3 Toilets Duplex Unit -First Floor Type 2



2,170 Sq.ft. / 201.50 Sq.m.

1,403 Sq.ft. / 130.41 Sq.m.

G06D, G14D, G22D